Compound microscopes KERN OBE-12 ·13









EDUCATIONAL LINE

Elegant, dynamic and impressive – the new all-round compound microscope for schools, training and laboratories

Features

- The brand new OBE-12/13 range stands out through its exclusive, dynamic device, which is second to none in terms of sturdy construction and ergonomics. The clever storage compartment on the back will enables quick practical storage for your power cable. Thanks to the USB connection technology, it is also possible to supply power using an external powerbank
- The impressive, infinitely dimmable 3 W LED guarantees bright illumination of your sample
- A further highlight is the Butterfly tube which is integrated as standard and which enables you to achieve the ideal viewing angle. The height-adjustable and thereby focusable 1.25 Abbe condenser with aperture diaphragm is a further quality feature of the OBE range and guarantees the very best concentration of light
- Height adjustment of the fully-equipped mechnical stage is carried out using a coarse and fine focusing knob on both sides. The ergonomically designed coaxial drive enables you to work with the samples and move them rapidly
- A large selection of different eyepieces and objectives are available to you as accessories
- A protective dust cover, eye cups, as well as multi-lingual user instructions are included in the scope of the delivery
- A C-mount adapter is required to connect a camera to the trinocular version. You can select this adapter from the following model outfit list
- Please find detailed information in the following model outfit list

Scope of application

Training, haematology, sediment investigation, doctor's practise

Applications/Samples

 Translucent, thin, high-contrast, less complex samples (e.g. plant tissue, coloured cells/ parasites)

Technical data

- · Finite optical system
- Quadplex nosepiece
- Butterfly 30° inclined
- Diopter adjustment: One-sided
- (for binocular and trinocular models) • Overall dimensions W×D×H
- 360×150×320 mm
- Net weight approx. 4,6 kg

STANDARD)						OPTION	
O MONO	OO BINO	TRINO	ABBE	Ð LED	230 V	1 DAY	DF	SCALE

Model	Standard configuration						
KERN	Tube	Еуеріесе	Objective quality	Objectives	Illumination		
OBE 121	Monocular	HWF 10×/Ø 18 mm	Achromatic		3W LED (transmitted)		
OBE 122	Binocular	HWF 10×/Ø 18 mm	Achromatic	4×/10×/40×	3W LED (transmitted)		
OBE 124	Trinocular	HWF 10×/Ø 18 mm	Achromatic		3W LED (transmitted)		
OBE 131	Monocular	HWF 10×/Ø 18 mm	Achromatic		3W LED (transmitted)		
OBE 132	Binocular	HWF 10×/Ø 18 mm	Achromatic	4×/10×/40×/100×	3W LED (transmitted)		
OBE 134	Trinocular	HWF 10×/Ø 18 mm	Achromatic		3W LED (transmitted)		



Compound microscopes KERN OBE-12 ·13

Model outfit				Model	KERN		Order number		
		OBE 121	OBE 122	OBE 124	OBE 131	OBE 132	OBE 134		
	HWF 10×/Ø 18 mm	1	11	11	~	11	~	OBB-A1403	
Eyepieces	WF 16×/Ø 13 mm	0	00	00	0	00	00	OBB-A1354	
(23,2 mm)	HWF 10×/Ø 18 mm (with pointer)	0	0	0	0	0	0	OBB-A1348	
	HWF 10×/Ø 18 mm (reticule 0,1 mm) (non-adjustable)	0	0	0	0	0	0	OBB-A1349	
	4×/0,10 W.D. 18,6 mm	1	✓	1	✓	1	1	OBB-A1111	
	10×/0,25 W.D. 6,5 mm	1	✓	✓	✓	~	✓	OBB-A1108	
	40×/0,65 (spring-loaded) W.D. 0,47 mm	1	✓	✓	✓	~	✓	OBB-A1112	
Achromatic	100×/1,25 (oil) (spring-loaded) W.D. 0,07 mm	0	0	0	✓	~	1	OBB-A1109	
objectives	20×/0,40 (spring-loaded) W.D. 1,75 mm	0	0	0	0	0	0	OBB-A1110	
	60×/0,85 (spring-loaded) W.D. 0,1 mm	0	0	0	0	0	0	OBB-A1113	
	E-Plan 100×/0,80 (dry) (spring-loaded) W.D. 0,15 mm	0	0	0	0	0	0	OBB-A1442	
	Plan 100×/1,0 (water) (spring-loaded) W.D. 0,18 mm	0	0	0	0	0	0	OBB-A1441	
Monocular tube	30° inclined				~				
Binocular tube	 Butterfly 30° inclined Interpupillary distance 48 – 75 mm Diopter adjustment: One-sided 		~			~			
Trinocular tube	see binocular tubeLight distribution 20:80			~			~		
Mechanical stage	 Stage size W×D 125×115 mm Travel 50×70 mm Coaxial coarse and fine focusing knobs, scale: 2 µm 	~	*	*	*	*	*		
Condenser	Abbe N.A. 1,25 (aperture diaphragm)	✓	✓	1	~	~	1	OBB-A1101	
Darkfield unit	Usable for 4×-40× objectives	0	0	0	ο	0	0	OBB-A1148	
Illumination	3 W LED illumination system (transmitted)	 ✓ 	✓	~	~	~	~		
	Blue	0	0	0	0	0	0	OBB-A1466	
Colour filters for transmitted illumination	Green	0	0	0	0	0	0	OBB-A1467	
	Yellow	0	0	0	0	0	0	OBB-A1468	
	Grey	0	0	0	0	0	0	OBB-A1184	
	0,5× (focus adjustable)			0			0	OBB-A1137	
C-Mount	1×			0			0	OBB-A1139	

 \checkmark = Included with delivery

O = Option

KERN OPTICS CATALOGUE 2021



360° rotatable Q microscope head



360°

Monocular Microscope For the inspection with one eye



Binocular Microscope For the inspection with both eyes

Trinocular Microscope



For the inspection with both eyes and the additional option for the connection of a camera



Abbe Condenser With high numerical aperture for the concentration and the focusing of light



Halogen illumination For pictures bright and rich in contrast



LED illumination Cold, energy-saving and especially long-life illumination



Incident illumination For non-transparent objects



Transmitting illumination For transparent objects



Fluorescence illumination For stereomicroscopes



Fluorescence illumination for compound microscopes





With 100W mercury lamp and filter



Fluorescence illumination for compound microscopes With 3 W LED illumination and filter



Phase contrast unit For a higher contrast



Darkfield condenser/unit For a higher contrast due to indirect illumination



Polarising unit To polarise the light



Infinity system Infinity corrected optical system

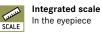


PARALLEL

Zoom magnification For stereomicroscopes



Parallel optical system For stereomicroscopes, enables fatigue-proof working



SD card For data storage



÷

USB 3.0

USB 2.0 digital camera For direct transmitting of the picture to a PC USB 2.0



1 DAY

Package shipment

Power supply

The time required to manufacture the product internally is shown in days in the pictogram

Abbreviations

C-Mount	Adapter for the connection of a camera to a trinocular microscope	LWD	Long Working Distance	SWF	Super Wide Field (Field number at least Ø 23 mm for 10× eyepiece)
FPS	Frames per second	N.A.	Numerical Aperture	W.D.	Working Distance
H(S)WF	High (Super) Wide Field (Eyepiece with high eye point for wearers of glasses)	SLR camera	Single-Lens Reflex camera	WF	Wide Field (Field number up to Ø 22 mm for 10× eyepiece)

Your KERN specialist dealer:





WLAN data interface For transmitting of the picture to a mobile display device

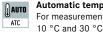
HDMI

devic

HDMI digital camera For direct transmitting of the picture to a display

o I
SOFTWARE
JOI THAILE

PC software To transfer the measurements from the device to a PC



Automatic temperature compesation For measurements between

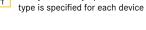


Protection against dust and water splashes IPxx

The type of protection is shown by the pictogram

BATT

Battery operation Ready for battery operation. The battery





Battery operation rechargeable Prepared for a rechargeable battery



Mains adapter 230V/50Hz in standard version for EU.

On request GB, AUS or USA version

Integrated in microscope. 230V/50Hz

-6 230 V

